





IDFC BANKING & PSU DEBT FUND

(The Fund (erstwhile IDFC Banking Debt Fund) has been repositioned with effect from June 12, 2017\$\$)

An open ended debt scheme predominantly investing in debt instruments of banks, Public Sector Undertakings, Public Financial Institutions and Municipal Bonds.

The scheme is currently following a 'roll down' investment strategy as a tactical approach. This means that ordinarily the average maturity of the scheme's portfolio is unlikely to increase significantly and may be expected to generally reduce with the passage of time, subject to intermittent periods of volatility in the maturity profile owing to AUM movement and market conditions.*

Fund Features:

Category: Banking and PSU

Monthly Avg AUM: ₹13,673.59 Cores

Inception Date: 7th March 2013 Fund Manager: Mr. Anurag Mittal

(w.e.f. 15th May 2017)

Standard Deviation (Annualized):

2.78%

Modified duration: 2.54 years Average Maturity: 3.02 years Yield to Maturity: 6.56%

Benchmark: NIFTY Banking & PSU

Debt Index (w.e.f 11/11/2019)

Minimum Investment Amount: ₹5,000/- and any amount thereafter

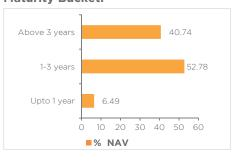
Exit Load: Nil (w.e.f. 12th June 2017) Options Available: Growth, Dividend

- Daily, Fortnightly, Monthly

(Reinvestment), Quarterly (Payout),

Annual (Payout) & Periodic

Maturity Bucket:



PORTFOLIO (28 February 2020)

Name	Rating	Total (%)
Corporate Bond		89.65%
NABARD	AAA	11.24%
LIC Housing Finance	AAA	9.15%
Power Finance Corporation	AAA	8.14%
Hindustan Petroleum Corporation	AAA	6.03%
National Highways Auth of Ind	AAA	5.95%
Axis Bank	AAA	5.72%
National Housing Bank	AAA	5.51%
REC	AAA	5.33%
Indian Railway Finance Corporation	AAA	5.15%
Small Industries Dev Bank of India	AAA	4.70%
Export Import Bank of India	AAA	4.38%
Power Grid Corporation of India	AAA	3.05%
ICICI Bank	AAA	2.66%
Housing & Urban Development Corporation	AAA	2.13%
Bharat Petroleum Corporation	AAA	2.05%
HDEC	AAA	1.60%
NTPC	AAA	1.56%
NHPC	AAA	1.23%
Reliance Industries	AAA	1.18%
Kotak Mahindra Prime	AAA	1.07%
Bajaj Finance	AAA	0.96%
HDB Financial Services	AAA	0.69%
Sundaram Finance	AAA	0.14%
Tata Sons Private	AAA	0.03%
Zero Coupon Bond		4.12%
Sundaram Finance	AAA	1.82%
HDB Financial Services	AAA	1.22%
LIC Housing Finance	AAA	0.72%
Bajaj Finance	AAA	0.36%
Certificate of Deposit		3.43%
Small Industries Dev Bank of India	A1+	1.18%
ICICI Bank	A1+	1.16%
Axis Bank	A1+	0.53%
Bank of Baroda	A1+	0.36%
Kotak Mahindra Bank	A1+	0.20%
Commercial Paper		0.18%
Indian Oil Corporation	A1+	0.18%
State Government Bond		0.10%
8.23% Rajasthan SDL - 2025	SOV	0.08%
8.48% Tamilnadu SDL - 2023	SOV	0.02%
8.10% Tamil Nadu SDL - 2023	SOV	0.004%
Net Cash and Cash Equivalent		2.52%
Grand Total		100.00%

ASSET QUALITY AAA Equivalent

100.00%

Distributed by:





This product is suitable for investors who are seeking*:

- · To generate optimal returns over short to medium term
- Investments predominantly in debt & money market instruments issued by PSU, Banks & PFI

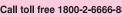
*Investors should consult their financial advisors if in doubt about whether the product is suitable for them.

Standard Deviation calculated on the basis of 1 year history of monthly data

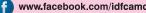
ssFor details please refer Notice (https://www.idfcmf.com/uploads/090520171306No-18-Change-in-Scheme-features-of- IDFC-Banking- Debt-Fund.pdf) MUTUAL FUND INVESTMENTS ARE SUBJECT TO MARKET RISKS, READ ALL SCHEME RELATED DOCUMENTS CAREFULLY.











^{*} The strategy being followed currently is tactical in nature and would be subject to change depending on investment opportunities available without prior notice.